Troubleshooting FTE Reports Part Two



The Ohio Department of Education and Workforce funds development of EMIS training materials as part of the EMIS Alliance grant. There is an expectation that ITCs will utilize these materials in training provided to your districts. That said, there are restrictions on use of the EMIS Alliance materials as follows: Materials developed as part of the EMIS Alliance program must be provided at no cost to your training participants. If you utilize the EMIS Alliance training materials – in whole or in part – you must not charge participants a fee to attend the class where the materials are used. Likewise, you may <u>not</u> use the materials or any portion thereof in any event where a fee is charged to attend. Exceptions must be approved in writing by the Ohio Department of Education and Workforce in advance of scheduling/promoting any event which may violate these restrictions.

Questions regarding appropriate use of EMIS Alliance materials, or requests for exception to the restrictions noted above, should be directed to Melissa Hennon [Melissa.Hennon@education.ohio.gov].



Outline

- Accessing and Preparing Data Collector FTE Reports
- Reviewing FTE Summary Reports
- Understanding FTE Daily Summary Reports
- Reviewing Your Student Attending Situations and How FTE Reports Align with Payments



FTE Reports

- Traditional, JVSDs, and ESCs
 - Beginning of Year Student collection
 - Midyear Student collection
 - End of Year Student collection
- Community schools and STEM schools
 - SOES Beginning of Year Student collection
 - SOES End of Year Student collection
- All LEAs should submit data through the Student Cross Reference(SCR) Collection when the above Student collections are processed
- Collections must be processed by DEW for reports to be generated
- FTE Reports use data from the Calendar collections and can also use data from the Staff and Course collections

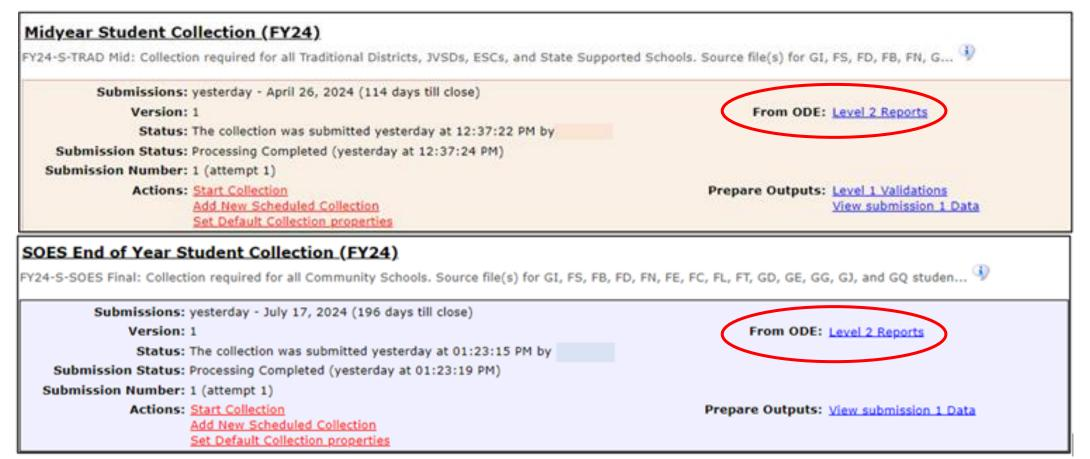


Accessing and Preparing Data Collector FTE Reports

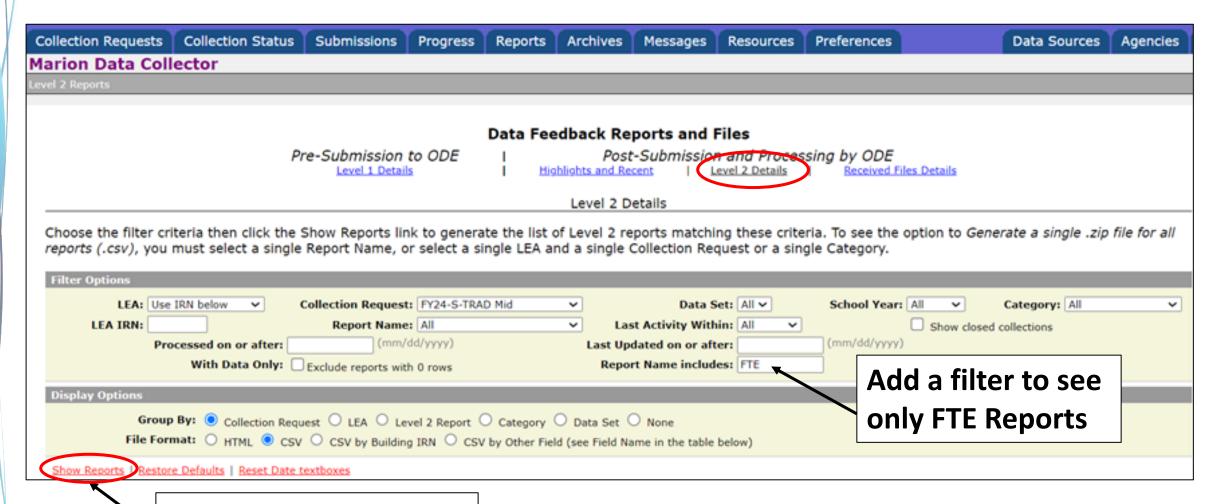


Level 2 Reports

FTE Reports are available in the Level 2 Reports link



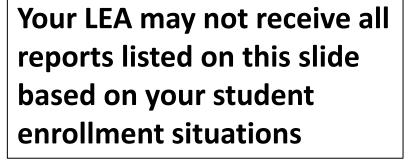
Generate and Open Level 2 Reports



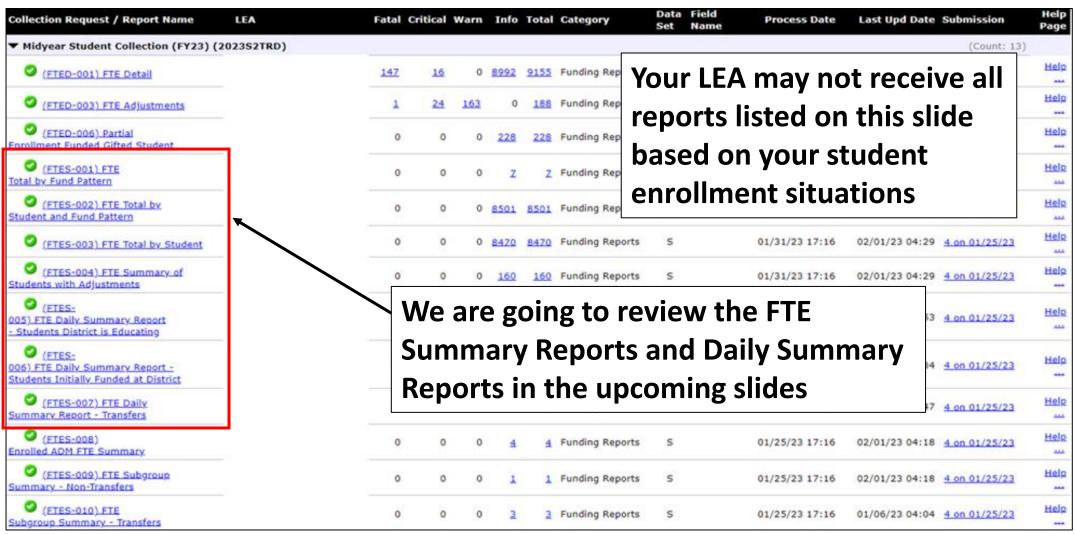
Select "Show Reports"

FTE Level 2 Reports

- (FTES-001) FTE Total by Fund Pattern
- (FTES-002) FTE Total by Student and Fund Pattern
- (FTES-003) FTE Total by Student
- (FTES-004) FTE Summary of Students with Adjustments
- (FTES-005) FTE Daily Summary Report Students District is Educating
- (FTES-006) FTE Daily Summary Report Students Initially Funded at District
- (FTES-007) FTE Daily Summary Report Transfers



Open the FTE Summary Reports



Reviewing the FTE Summary Reports

FTE Total by Fund Pattern (FTES-001)

Summary by fund pattern with summed original and summed adjusted FTEs (not by Inclusion Code)

A	Α	В	С		
	FTE FUND	Summed ORIG	Summed		
1	PTTRN COD ▼	FTE 🔻	ADJSTD FTE 🔽		
2	CTVC	15.15	15.15		
3	NFRG	131.321422	0		
4	OJVD	11.5	11.5		
5	PSNR	3.364286	3.364286		
6	PSRD	96.635713	96.635713		
7	RGJV	7706.509439	7705.747071		

FTE Total by Student and Fund Pattern (FTES-002)

Summary by student and fund pattern with summed original and summed adjusted FTEs

4	Α	В	В С		D E		G	Н	I
							FTE FUND	Summed	Summed
1	SSID	Emis ID 🔽	Last Name 🔻	First Name 🔻	Middle Nam 🕶	Bldg IRN 🕶	PTTRN CODE -	ORIG FTE 💌	ADJSTD FTE 🔽
2	AA111111	J11111111	Last	First	Middle	123456	RGJV	0.5	0.5
3	AA222222	J2222222	Last	First	Middle	123456	RGJV	1	1
4	AA3333333	J33333333	Last	First	Middle	123456	RGJV	1	1
5	AA444444	J4444444	Last	First	Middle	123456	RGJV	1	1
6	AA555555	J5555555	Last	First	Middle	123456	RGJV	1	1
7	AA6666666	J66666666	Last	First	Middle	123456	RGJV	1	1

FTE Total by Student (FTES-003)

Summary by student with summed original and summed adjusted FTEs (regardless of FTE Fund Pattern Code)

	Α	В	C	D	E	F	G	Н
1	SSID	Emis ID 🔻	Last Name	First Name	Middle Name -	Bldg IF ~	Summed ORIG FTI -	Summed ADJSTD FTE -
2	AA111111	J11111111	Last	First	Middle	123456	0.5	0.5
3	AA222222	J2222222	Last	First	Middle	123456	1	1
4	AA3333333	J33333333	Last	First	Middle	123456	1	1
5	AA444444	J4444444	Last	First	Middle	123456	1	1
6	AA555555	J5555555	Last	First	Middle	123456	0.678571	0
7	AA1666666	J66666666	Last	First	Middle	123456	1	1

FTE Summary of Students with Adjustments (FTES-004)

Summary by student with adjustments with summed original and summed adjusted FTEs including the difference

	А	В С		D	Е	F	G	Н	1
							Summed	Summed	
1	SSID 🔻	Emis ID 🔻	Last Name	First Name ▼	Middle Name	Bldg IF ▼	ADJSTD FT ▼	ORIG FTI ▼	Differen(▼
2	AA111111	J11111111	Last	First	Middle	123456	0	0.678571	0.678571
3	AA222222	J2222222	Last	First	Middle	123456	0	1	1
4	AA3333333	J33333333	Last	First	Middle	123456	0	1	1
5	AA444444	J44444444	Last	First	Middle	123456	0	1	1
6	AA555555	J5555555	Last	First	Middle	123456	0.835973	0.847458	0.011485
7	AA6666666	J66666666	Last	First	Middle	123456	0	1	1

Quick Check

FTE Summary Reports can be used to provide a high-level view of student FTE data as well as multiple student level views. The reports can aid in data comparisons based on fund patterns, student totals, and student adjustments.

- Are you reviewing the FTE Summary Reports often?
- Have you tried saving the reports to compare to an updated set of reports?
- Are you sharing these reports with others in your district?

Understanding the FTE Daily Summary Reports

FTE Daily Summary Reports

- Contain student FTEs calculated from EMIS data that was processed at ten specific times
- Should be reviewed often to identify fluctuations in the number of FTEs being generated from specific submissions
- Contain result codes that are not an indication of an error but rather identify student education/funding situations
- Contain FTE totals separated by unique combinations of
 - Result Code
 - Grade Span Code
 - Economic Disadvantagement Flag
- Special Education Category Code
- English Learner Category
- Gifted Identified Code

Open the FTE Daily Summary Reports

Collection Request / Report Name	LEA	Fatal Crit	tical W	Varn	Info	Total	Category	Data Set	Field Name	Process Date	Last Upd Date	Submission	Help Page
▼ Midyear Student Collection (FY24) (202	4S2TRD)											(Count: 13)	
(FTED-001) FTE Detail		121	28	0	7478	7627	Funding Reports	s		01/04/24 17:16	01/05/24 04:33	1 Unknown	Help
(FTED-003) FTE Adjustments		2	108	140	0	257	Funding Reports	s		01/04/24 17:16	01/05/24 04:34	1 Unknown	Help
(FTED-006) Partial Enrollment Funded Gifted Student		0	0	0	8	8	Funding Reports	s		01/03/24 17:16	01/04/24 04:19	1 Unknown	Help
(FTES-001) FTE Total by Fund Pattern		0	0	0	2	2	Funding Reports	s		01/04/24 17:16	01/05/24 04:33	1 Unknown	Help
(FTES-002) FTE Total by Student and Fund Pattern		0	0	0	7308	7308	Funding Reports	s		01/04/24 17:16	01/05/24 04:33	1 Unknown	Help
(FTES-003) FTE Total by Student		0	0	0	7141	7141	Funding Reports	S		01/04/24 17:16	01/05/24 04:33	1 Unknown	Help
(FTES-004) FTE Summary of Students with Adjustments	LE	As wi	ill h	าลง	/e	up	to thre	e F	TE Dai	ly Sumn	nary Re	ports	Help
(FTES-005) FTE Daily Summary Report - Students District is Educating		0	1	13	119	133	Funding Reports	s		01/03/24 17:16	01/05/24 04:52	1 Unknown	Help
(FTES- 006) FTE Daily Summary Report - Students Initially Funded at District		0	0	0	144	144	Funding Reports	s		01/03/24 17:16	01/05/24 04:36	1 Unknown	Help
(FTES-007) FTE Daily Summary Report - Transfers		0	0	0	35	35	Funding Reports	s		01/03/24 17:16	01/05/24 04:40	1 Unknown	Help
(FTES-008) Enrolled ADM FTE Summary	•	0	0	0	4	4	Funding Reports	s		01/03/24 17:16	01/05/24 04:25	1 Unknown	Help
(FTES-009) FTE Subgroup Summary - Non-Transfers		0	0	0	1	1	Funding Reports	s		01/03/24 17:16	01/04/24 04:18	1 Unknown	Help
(FTES-010) FTE Subgroup Summary - Transfers		0	0	0	18	18	Funding Reports	s		01/03/24 17:16	01/05/24 04:25	1 Unknown	Help

FTE Daily Summary Reports, cont'd

- (FTES-005) FTE Daily Summary Report Students District is Educating
 - Contains FTE totals for students the LEA receiving the report is educating
- (FTES-006) FTE Daily Summary Report Students Initially Funded at District
 - Contains FTE totals for students the LEA receiving the report is initially funded
- (FTES-007) FTE Daily Summary Report Transfers
 - Contains FTEs by student situation whose funding is transferred in and out from the LEA receiving the report

FTE Run Dates

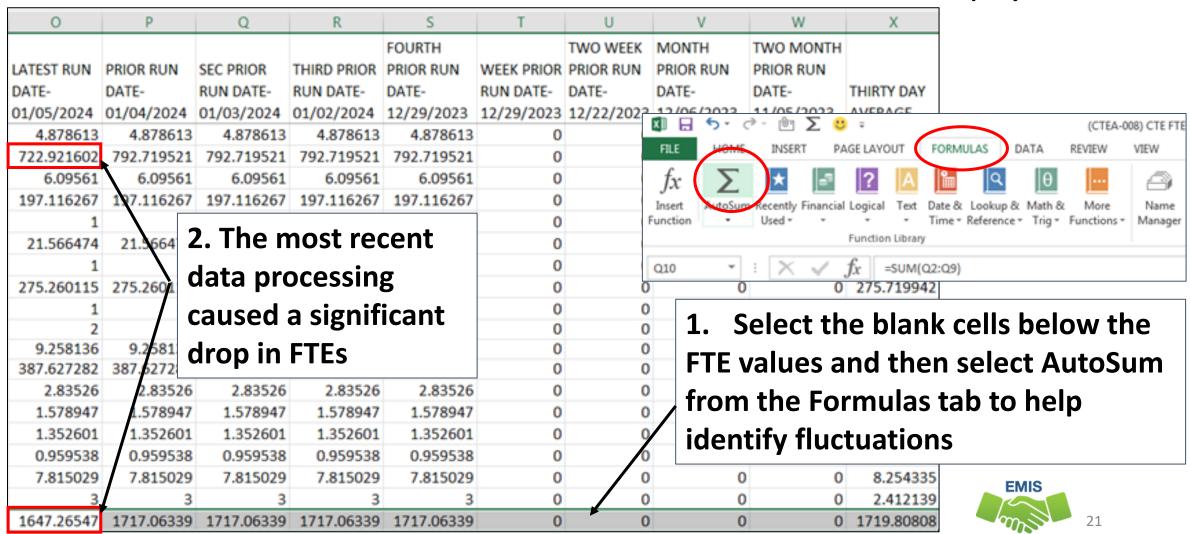
All three Daily Summary Reports contain the same 10 Run Date columns

- Most recent FTEs are to the left and prior FTEs are to the right
- Run columns can contain zeros at the beginning of a collection
- Thirty-day averages can sometimes populate incorrectly while more data is processed

0	Р	Q	R	S	T	U	V	W	Х
				FOURTH		TWO WEEK	MONTH	TWO MONTH	
LATEST RUN	PRIOR RUN	SEC PRIOR	THIRD PRIOR	PRIOR RUN	WEEK PRIOR	PRIOR RUN	PRIOR RUN	PRIOR RUN	
DATE-	DATE-	RUN DATE-	RUN DATE-	DATE-	RUN DATE-	DATE-	DATE-	DATE-	THIRTY DAY
01/05/2024	01/04/2024	01/03/2024	01/02/2024	12/29/2023	12/29/2023	12/22/2023	12/06/2023	11/05/2023	AVERAGE
4.878613	4.878613	4.878613	4.878613	4.878613	0	0	0	0	5.681503
722.921602	792.719521	792.719521	792.719521	792.719521	0	0	0	0	794.558421
6.09561	6.09561	6.09561	6.09561	6.09561	0	0	0	0	6.331585
197.116267	197.116267	197.116267	197.116267	197.116267	0	0	0	0	197.521285
1	1	1	1	1	0	0	0	0	1
21.566474	21.566474	21.566474	21.566474	21.566474	0	0	0	0	21.508382

FTE Run Dates, cont'd

Look for fluctuations in the FTE values as these could affect payments



Alliance

Error Severity Codes

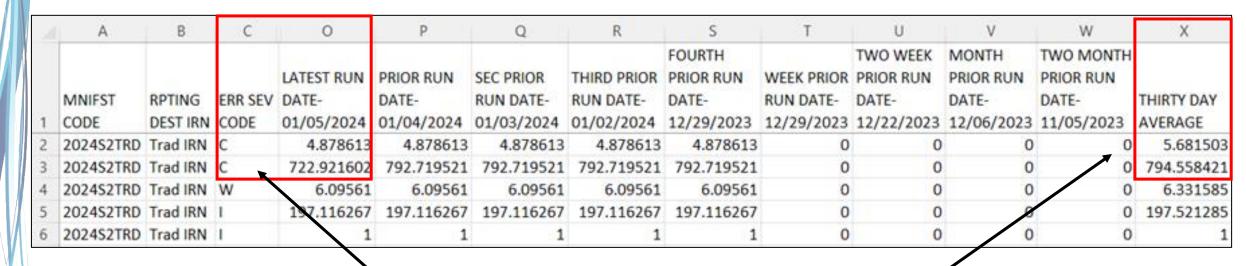
Error Severity looks at the Thirty Day Average value and compares it to the value from the Latest Run to draw attention to differences that may be of concern

- The Fatal (F) Error Severity Code indicates a drop from the Thirty Day Average value to zero
- Critical (C) indicates a decrease of 10% or more (but not to zero) in the Latest Run
- Warning (W) indicates a decrease of 5% to 10% but not to zero or an increase of 20% or more

Error Severity Codes, cont'd

This example contains a Critical Error Severity Code due to a decrease in FTE between the latest run and the thirty-day average

 Remember that the thirty-day averages can be incorrect at the beginning of a collection until enough data has been submitted



Critical (C) indicates a decrease of 10% or more (but not to zero) in the Latest Run



FTES-005 Students District is Educating

- Includes FTEs for students the LEA is educating regardless if the district is initially funded or if the funding will transfer to another LEA
- Result Code is FT0100 Students LEA is educating
 - This is the only result code on the FTES-005 Report
 - Can appear for any LEA type

FTES-006 Students Initially Funded at District

- Includes FTEs of students for which the LEA is initially funded
- Generated for traditional districts, JVSDs, Community Schools, and STEM Districts
- Contains up to seven different Result Codes indicating the LEA is initially funded and breaks down transfer information by student situation
 - Each row on the FTE Detail Report will count in only one result code
 - JVSDs, Community Schools, and STEM Districts receive only Result Code FT0110 on their report
- Displays FTEs as initially funded, positive amounts

FTES-006 Initially Funded Result Codes

- FT0110 Initially funded, no transfer
- FT0111 Preschool students initially funded, transferred to the ESC
- FT0112 Open Enrolled Preschool Students Initially Funded at the LEA and Funds Transferred to Another District
- FT0113 Preschool Students Initially Funded at the LEA Transferred to a CBDD

FTES-006 Initially Funded Result Codes

- FT0114 Initially Funded at the LEA Transferred to a JVSD
 - Used for Contract Career Tech transfers from the sending district to the JVSD
- FT0116 Initially Funded at the LEA Transferred to Another District
 - Used for special education cooperative students and contract career-tech students
- FT0119 JVSD/Compact 20% counted in sending district's enrolled ADM
 - Appear on sending LEA's FTE Detail with inclusion code = PART

FTES-007 Transfers

- Contains FTEs that will either transfer in or out from the LEA receiving the report
- Displays FTEs that transfer in as positive amounts and FTEs that transfer out as negative amounts
- Can be generated for any LEA type
- Includes FTEs for students who are
 - in preschool open enrollment situations
 - in specific non-open enrollment situations
 - preschool students attending an ESC

FTES-007 Transfers Result Codes

- FT0150 Preschool open enrolled in, initially funded elsewhere and funding transferred to educating LEA (positive amount)
- FT0160 Preschool open enrolled out, initially funded then funding is transferred to the educating LEA (negative amount)
- FT0170 Non open enrolled in, initially funded elsewhere then funding is transferred to educating LEA (positive amount)
- FT0180 Non open enrolled out, initially funded then funding is transferred to the educating LEA (negative amount)

FTES-007 Transfers Result Codes, cont'd

- FT0210 ESC Preschool student received from the resident district or a non-open enrolled district that is not the resident district; funding is transferred to the ESC from the district (positive amount)
- FT0220 Preschool students sent to an ESC from the resident district or from a non-open enrolled district that is not the resident district; funding is transferred from the district to the ESC (negative amount)

Quick Check

FTE Daily Summary Reports are helpful to identify fluctuations in FTEs that could affect funding. They can also be used to follow the flow of FTE funding based on student situations.

- Are you checking the Daily
 Summary Reports often to avoid any negative impacts on FTE funding?
- Do the numbers of FTE generated for the various attending situations align with your population of students?
- Are you sharing these reports with others in your district?

Reviewing Your Student Data While Aligning FTE Reports with Payments

FTE Reports Level 2 Open, Closed, Archived

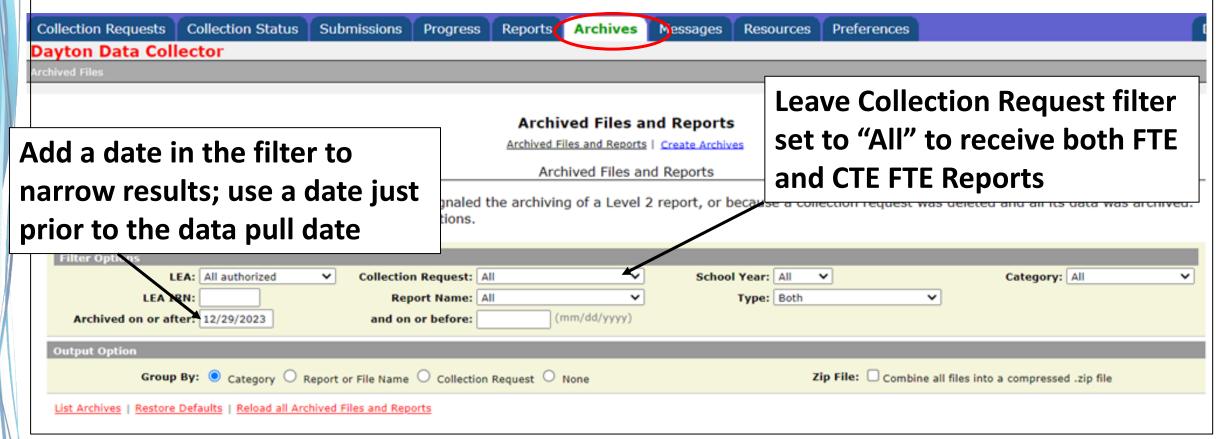
- Level 2 FTE reports in a closed collection contain the data that was last processed for that collection
 - Can be used to provide a historical view of data as of the close of that collection
- Level 2 FTE reports in an open collection contain the most recently processed data
 - Should be used to verify current data in preparation for data to be pulled for a payment and in preparation for the close of the collection
- Archived reports are generated when data is pulled for payments
 - Can be used to align data with payments

Important

- Payments issued early in the fiscal year can use prior year data to generate the payment
 - Archived EMIS reports aligned with a specific payment will not align with that payment when prior year data is used
- Payment reports and archived EMIS reports sometimes do not match perfectly due to
 - Data being pulled for payment and EMIS reports being archived on different dates
 - Rounding from six decimal places in EMIS reports to two decimal places on payment reports

Accessing Archived FTE Reports

Select the Archive Tab to access Archived FTE Reports



Archive Reports

FTE and CTE FTE Reports are captured in the Archive when data is pulled for payment

- Typically, data is pulled two Mondays prior to payment
- Home > Finance & Funding > School Payment Reports, "State Foundation Payment Dates by Fiscal Year"

Category / Report or Archived File CTE	Report Name	As of Dat			S and Traditional RAD" report and
Jan No2 FY24 TRAD Payment	(CTEA-005) CTE FTE Summary by Category	01/09/202	Comm	nunity School	s use the "CS"
Jan No2 FY24 TRAD Payment	(CTEA-000) CTE FTE Detail	01/09/202	4 16:22:00		FY24-L-Stf Crs Init (2024L1STR)
▼ Funding					
Jan No2 FY24 TRAD Payment	(FTES-010) FTE Subgroup Summary - Transfers	01/09/202	4 16:20:00	January #2 p	navment
[iii] Jan_No2_FY24_TRAD_Payment	(FTES-009) FTE Subgroup Summary - Non-Transfers	01/09/202	4 16:19:00		lled January 9 th ,
Jan No2 FY24 TRAD Payment	(FTES-008) Enrolled ADM FTE Summary	01/09/202	4 16:18:00	-	nuary #2 payment
Jan No2 FY24 TRAD Payment	(FTES-001) FTE Total by Fund Pattern	01/09/202	4 16:17:00	date was Jai	nuary 19 th
Jan No2 FY24 TRAD Payment	(FTED-003) FTE Adjustments	01/09/202	4 16:16:00		FTZ4-S-TRAD MIG (ZUZ4SZTRD)
☐ Jan No2 FY24 TRAD Payment	(FTED-001) FTE Detail	01/09/202	4 16:15:00		FY24-S-TRAD Mid (2024S2TRD)

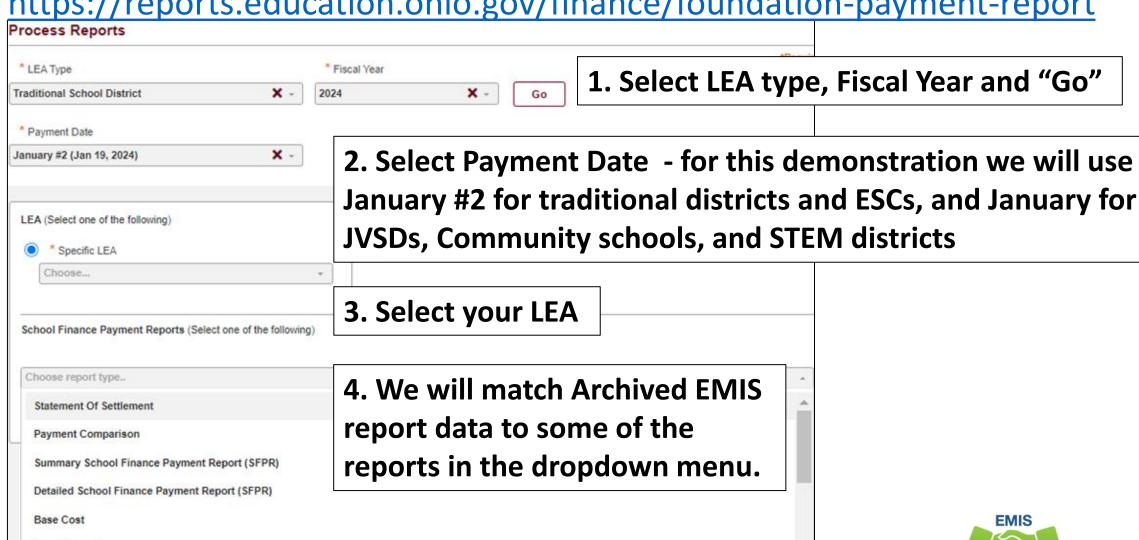
Archived FTE Reports that Align with Payments

- In this series of slides, we will demonstrate how reports from the Archive Tab align with payments for various LEA types
 - (FTED-001) FTE Detail Report (Current year data including preschool)
 - (FTES-008) Enrolled ADM FTE Summary (Current year and three prior, no preschool)
 - (FTES-009) FTE Subgroup Summary Non-Transfers (Current year data, no preschool)
 - (FTES-010) FTE Subgroup Summary Transfers (Current year data, no preschool)
 - (CTEA-000) CTE FTE Detail (Current year CTE data)
- This is an effective way to get to know your data and to verify students are being properly FTE funded

Payment Reports

Local Capacity

https://reports.education.ohio.gov/finance/foundation-payment-report



Payment Reports Aligned with EMIS Reports

- Traditional Districts, Community/STEM Schools, JVSDs
 - Detailed School Funding Payment Report, SFPR (K-23) Current Year Data
 - Base Cost (K-23) Prior 3 Years Data
 - Other Adjustments (PS-23) Current Year Data
- Traditional Districts and ESCs
 - Preschool Special Education (PS) Current Year Data
- Traditional Districts
 - Educational Service Center Deduction (PS) Current Year Data
- This is not a complete list of payment reports that contain EMIS data
- We will begin with the Detailed SFPR

Enrolled ADM and Special Education ADM

Fiscal Year: 2024 Ohio Department of Education and Workforce Office of Budget and School Funding Detailed School Funding Payment Report (SFPR) - Traditional School District January #2 Payment, Data as of 01/09/2024 Use the "Archived FTE Detail to Detailed Name: County: SFPR Workbook", to view the students Statewide Factors Average Base Cost Per-Pupil sl who make up Enrolled ADM and Special s2 Average Career-Technical Base Cost Per-Pupil **s**3 **Economically Disadvantaged Percentage Education ADM** District Factors Enrolled ADM 1,651.15 Grades K-6 FTE 902.24 Per-Pupil Amounts and State Share Percentage Local Capacity (see Line C7 on the Local Capacity Report) \$2,770.21 b2 Base Cost (see Line G on the Base Cost Report) \$8,102.80 State Share of the Base Cost [if (b2-b1)>(b2*0.1) then (b2-b1) else \$5,332.59 (b2*0.1)] State Share Percentage [b3/b2] 65.811690% Special Education ADM [c1+c2+c3+c4+c5+c6] 271.56 cl Category 1 41.73 Category 2 175.62 c3 Category 3 10.57 **EMIS** Category 4 c4 0.01 Category 5 9.97

33.66

Alliance

Category 6

What is Enrolled ADM?

- FTEs of students that are adjusted, based on attending situations, and is used in determining Base Cost
- The current year's Enrolled ADM will be demonstrated in two ways
 - Archived (FTED-001) FTE Detail Report contains individual students that can be filtered to determine the current year Enrolled ADM
 - Current and prior years Enrolled ADM has been added to the Archived (FTES-008) Enrolled ADM FTE Summary Report
 - *NEW* Column H TOTAL ENRL ADM FTE
- In the next series of slides, we will filter and sum student FTEs on the Archived (FTED-001) FTE Detail Report and add them to the FY24 Archived FTE Detail to Detailed SFPR Workbook to identify the Enrolled ADM and Special Education ADM

Enrolled ADM on Detailed SFPR – Traditional District

Using the Archived FTE Detail report, filter on each combination of Fund Pattern Code and Inclusion Code, then sum the Adjusted FTE and enter it (all decimals) into the appropriate cell

- 2	A B	C D	E	F	G	Н					
1	Table 1 : Traditional D	istrict - Enrolled ADM				LEA in bold is the entity who will see the Fund Pattern Code and Inclusion Code combination for the row.					
2	Fund Pattern	Inclusion Code	Sum the following	ADJUSTED FTE	Enrolled ADM	(Open Enrollment = OE, Contract Career Tech = CT, District of Residence = DOR)					
3	CTID	FULL	ADJUSTED FTE * 120%		0.00	Resident of district A attends district B (not via OE) then on to a third district C or JVSD for CT					
4	СТОР	FULL	ADJUSTED FTE * 120%		0.00	Student OE from one district to another (A to B) then on to a third district or JVSD for CT					
5	CTVC FULL		ADJUSTED FTE * 120%		0.00	Resident of district A and attends district B for CT					
6			Subtotal 1		0.00						
7	KGTO FULL		ADJUSTED FTE * 50%		0.00	OE KG student paying tuition for all day KG (Educating District)					
8	KGTU	FULL	ADJUSTED FTE * 50%		0.00	Resident or Non-Resident (not OE) KG student paying tuition for all day KG (Educating District)					
9			Subtotal 2		0.00						
10	CTCR	FULL	ADJUSTED FTE * 100%		0.00	Community school student to DOR for CT					
11	OPDD	FULL	ADJUSTED FTE * 100%		0.00	Student OE in from another district (Educating District)					
	Participal Control of the Control of				1011	Resident and Non-Resident Students being educated at traditional district (Not OE or CT). Includes students					
12	RGJV	FULL	ADJUSTED FTE * 100%		0.00	reported by DOR as Sent to CE.					
13	SPCO	FULL	ADJUSTED FTE * 100%		0.00	Students educated at another district's Special Education Cooperative (DOR)					
14			Subtotal 3		0.00						
15	JVNR	PART	ADJUSTED FTE * 20%		0.00	Resident of District A, enrolled at District B (not OE) then to a JVSD					
16	OJVD	PART	ADJUSTED FTE * 20%		0.00	Direct Enrollment to a Non-Jointure JVSD (OE) (DOR)					
17	OJVR	PART	ADJUSTED FTE * 20%		0.00	Resident of District A, attending District B via OE then to a JVSD that is within the jointure of both A and B					
18	OPID	PART	ADJUSTED FTE * 20%		0.00	Resident of District A, attending District B via OE then to a JVSD that is not within the jointure of either A or					
19	RGJV	PART	ADJUSTED FTE * 20%		0.00	Students educated by a JVSD (not OE or CT) (DOR)					
20			Subtotal 4		0.00						
21	Line a: Enrolled ADM		Total (Sum of Subtotals 1-4)		0.00						

Traditional tab

Result will be the Enrolled ADM - Match Enrolled ADM to the Detailed SFPR Slide 40



Special Education ADM on Detailed SFPR – Traditional

Using the Archived FTE Detail report, filter on each combination of Fund Pattern Code and Inclusion Code, then sum the Adjusted Special Education CAT FTE and enter it (all decimals) into the appropriate cell

	Table 2: Trad	itional District - Special			Special	and the second of the second o
23	Edi	ucation ADM		ADJ SPECED	Education	LEA in bold is the entity who will see the Fund Pattern Code and Inclusion Code combination for the row.
24	Fund Pattern	Inclusion Code	Sum the following	CAT FTE	ADM	(Open Enrollment = OE, Contract Career Tech = CT, District of Residence = DOR)
25	CTID	FULL	ADJ SPECED CAT FTE *100%		0.00	Resident of district A attends district B (not via OE) then on to a third district C or JVSD for CT
26	СТОР	FULL	ADJ SPECED CAT FTE *100%		0.00	Student OE from one district to another (A to B) then on to a third district or JVSD for CT
27	CTVC FULL		ADJ SPECED CAT FTE *100%		0.00	Resident of district A and attends district B for CT
28	CTCR	FULL	ADJ SPECED CAT FTE *100%		0.00	Community school student to DOR for CT
29	OPDD	FULL	ADJ SPECED CAT FTE *100%		0.00	Student OE in from another district (Educating District)
						Resident and Non-Resident Students being educated at traditional district or JVSD (Not OE or CT). Includes
30	RGJV	FULL	ADJ SPECED CAT FTE *100%		0.00	students reported by DOR as Sent to CE.
31	SPCO	FULL	ADJ SPECED CAT FTE *100%		0.00	Students educated at another district's Special Education Cooperative (DOR)
32	ксто	FULL	ADJ SPECED CAT FTE *50%		0.00	OE KG student paying tuition for all day KG (Educating District)
33	KGTU	FULL	ADJ SPECED CAT FTE *50%		0.00	Resident or Non-Resident (not OE) KG student paying tuition for all day KG (Educating District)
34	Line c: Special Edu	ucation ADM	Total		0.00	

Traditional tab

Result will be the Special Education ADM – Match to Detailed SFPR on Slide 40

Can also be broken down by special education category by filtering on each category



Multiple ADMs on Detailed SFPR – COMM/STEM

Using the Archived FTE Detail report, filter on each combination of Fund Pattern Code and Inclusion Code, then sum the Adjusted FTE or Adjusted Special Education FTE and enter it into the appropriate cell

COMM STEM tab Table 3: Community School/STEM District LEA in bold is the entity who will see the Fund Pattern Code and Inclusion Code combination for Fund Pattern Inclusion Code Sum the following ADJUSTED FTE | Enrolled ADM | the row. (Open Enrollment = OE, Contract Career Tech = CT, District of Residence = DOR) COMM **FULL** ADJUSTED FTE * 100% 0.00 Student educated at a Community School STEM **FULL** ADJUSTED FTE * 100% 0.00 Student educated at a STEM District Subtotal 1 ADJUSTED FTE * 50% KGTU **FULL** 0.00 KG student educated by a Community school or STEM district who is paying tuition for all day KG Subtotal 2 0.00 8 Line a: Enrolled ADM Total (Sum of subtotals 1 and 2) 0.00 11 Table 4: Community School/STEM District -12 CTE at JVSD or CTPD LEA in bold is the entity who will see the Fund Pattern Code and Inclusion Code combination for Fund Pattern Inclusion Code Sum the following ADJUSTED FTE | Enrolled ADM | the row. (Open Enrollment = OE, Contract Career Tech = CT, District of Residence = DOR) PART 14 **CTCR** ADJUSTED FTE * 100% 0.00 Community School Student to DOR for CT 0.00 Community School Student attending a JVSD for CT **PART** ADJUSTED FTE * 100% 15 CTCS Line f: Career-Tech Students Educated at 16 JVSD or CTPD Total 0.00 Table 5: Community School/STEM District -19 Special Education ADM ADJ SPECED LEA in bold is the entity who will see the Fund Pattern Code and Inclusion Code combination for 20 Fund Pattern Inclusion Code Sum the following CAT FTE led ADM the row. (Open Enrollment = OE, Contract Career Tech = CT, District of Residence = DOR) FULL 21 **COMM** ADJ SPECED CAT FTE * 100% 0.00 Student educated at a Community School 22 **STEM FULL** ADJ SPECED CAT FTE * 100% 0.00 Student educated at a STEM District 23 **KGTU FULL** ADJ SPECED CAT FTE * 50% 0.00 KG student educated by a Community school or STEM district who is paying tuition for all day KG 24 Line b: Special Education ADM 0.00 **EMIS**

Alliance

Multiple ADMs on Detailed SFPR – JVSD

Using the Archived FTE Detail report, filter on each combination of Fund Pattern Code and Inclusion Code, then sum the Adjusted FTE or Adjusted Special Education FTE and enter it into the appropriate cell

L ADJUS L ADJUS L ADJUS L ADJUS	STED FTE * 100% STED FTE * 100% STED FTE * 100% STED FTE * 100%	ADJUSTED FTE	Enrol	the row. (Open Enrollment = OE, Contract Career Tech = CT, District of Residence = DOR) 0.00 Community School Student attending a JVSD for CT 0.00 Resident of District A, attending District B (not OE) then to a JVSD 0.00 Direct Enrollment to a Non-Jointure JVSD (OE) Resident of District A, attending District B via OE then to a JVSD that is within the jointure of both A and B
L ADJUS L ADJUS L ADJUS L ADJUS	STED FTE * 100% STED FTE * 100% STED FTE * 100%			 0.00 Resident of District A, attending District B (not OE) then to a JVSD 0.00 Direct Enrollment to a Non-Jointure JVSD (OE) Resident of District A, attending District B via OE then to a JVSD that is within the jointure of both A and B
L ADJUS L ADJUS	STED FTE * 100% STED FTE * 100%			0.00 Direct Enrollment to a Non-Jointure JVSD (OE) Resident of District A, attending District B via OE then to a JVSD that is within the jointure of both A and B
L ADJUS	STED FTE * 100%			Resident of District A, attending District B via OE then to a JVSD that is within the jointure of both A and B
L ADJUS				0.00 both A and B
L ADJUS				
	`TED ETE * 1000/		Ţ	Desident of District A attending District Duis Of the star BUCD that is not within the initiation of
	TED ETE * 1000/	.1	1	Resident of District A, attending District B via OE then to a JVSD that is not within the jointure of
	STED FTE * 100%			0.00 either A or B
L ADJUS	STED FTE * 100%			0.00 Students educated at a jointure JVSD (not OE or CT)
Total				♦ 0.00
cation ADM				LEA in bold is the entity who will see the Fund Pattern Code and Inclusion Code combination for
usion Code	Sum the following	ADJUSTED FTE	Enroll	led ADM the row. (Open Enrollment = OE, Contract Career Tech = CT, District of Residence = DOR)
L ADJUS	STED SPECED CAT FTE * 100%			0.00 Community School Student attending a JVSD for CT
L ADJUS	STED SPECED CAT FTE * 100%			0.00 Resident of District A, attending District B (not via OE) then to a JVSD
L ADJUS	STED SPECED CAT FTE * 100%			0.00 Direct Enrollment to a Non-Jointure JVSD (OE)
				Resident of District A, attending District B via OE then to a JVSD that is within the jointure of
L ADJUS	STED SPECED CAT FTE * 100%	ll		0.00 both A and B
				Resident of District A, attending District B via OE then to a JVSD that is not within the jointure of
L ADJUS	STED SPECED CAT FTE * 100%			0.00 either A or B
L ADJUS	STED SPECED CAT FTE * 100%			0.00 Students educated at a jointure JVSD (not OE or CT)
DM Total				≠ 0.00
L L L	ADJUS ADJUS ADJUS ADJUS ADJUS ADJUS ADJUS	Total Sum the following ADJUSTED SPECED CAT FTE * 100% ADJUSTED SPECED CAT FTE * 100%	Total Sum the following ADJUSTED FTE ADJUSTED SPECED CAT FTE * 100%	Total Sation ADM Sision Code Sum the following ADJUSTED FTE Enro ADJUSTED SPECED CAT FTE * 100%

JVSD tab



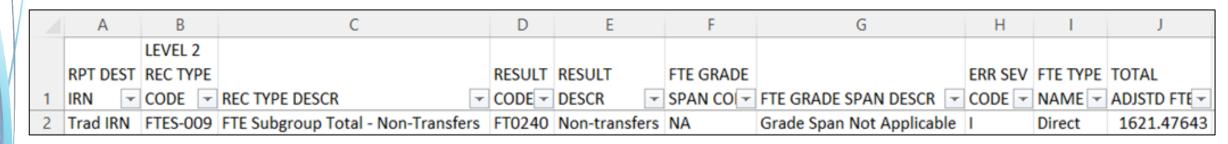
Detailed SFPR – Additional Values

d	Disa	dvantaged Pupil Impac	t Aid (DPIA) Data		
1	d1	Economically Disad	Ivantaged ADM	1,447.08	
	d2	Economically Disad	ivantaged Percentage [d1/a]	87.640905%	
	d3	Economically Disad	vantaged Index [(d2/s3) ^2]	2.68482268	
e	Engl	ish Learners ADM [e1-	+e2+e3]		4.26
	e1	Category 1		4.26	
	e2	Category 2	Filters added to the Archived	0.00	
	e3	Category 3	FTE and CTE FTE reports and will	0.00	
f	Gifte	d [f1+f2]	match to most of these values		199.08
	fl	Grade K-8 FTE	match to most of these values	76.99	
	f2	Grade 9-12 FTE		122.10	
g	Care	er Technical Education	FTE [g1+g2+g3+g4+g5]		12.83
	g1	Category 1		0.00	
	g2	Category 2		0.45	
	g3	Category 3		0.00	
	g4	Category 4		0.33	
	g5	Category 5		12.04	
h	Oper	Enrollment Data			
	h1	Prior Year Open Enr	rollment In	206.18	
	h2	Current Year Open I	Enrollment In	221.44	

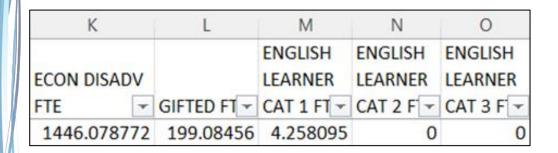
Filter Archived FTE Detail Report

- Filter out (and keep them filtered out as additional filters are selected)
 - State Equivalent Grade Level = Preschool
 - Fund Pattern Codes = NONE and PART
- Set the below filters and remove before moving to the next bullet
 - Filter Economic Disadvantagement = Y, then Sum Adjusted FTE
 - Filter English Learner Fund Category = 1, 2, 3 (separate or together), then Sum Adjusted FTE
 - Gifted Sum Adjusted Gifted FTE, also, could filter grade levels K-8 and 9-12
 - Career Technical Education Sum Enrolled ADM CTE FTE for total CTE FTE
 - or filter Archived CTE FTE report by category (1,2,3,4,5) and sum Adjusted FTE
 - Current Year Open Enrolled in Filter on OPDD, then sum Adjusted FTE
- These numbers can also be found on the FTES-009 and FTES-010 reports which will be reviewed on the next slides

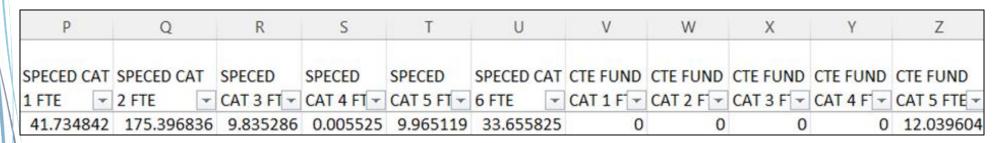
(FTES-009) FTE Subgroup Summary – Non-Transfers



Columns K through Z will align with lines e-h on the Detailed SFPR



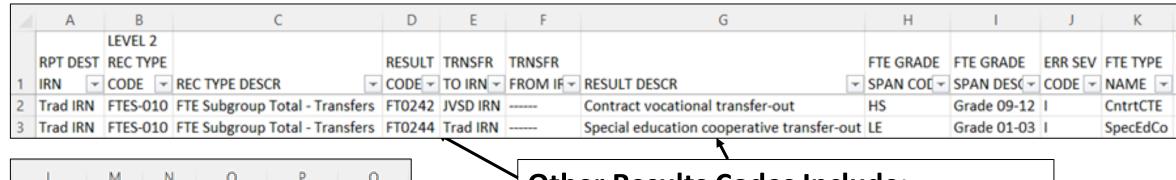
Important Note: If your LEA has an FTES-010 Transfers report, you must include "Out" values – See next slide





(FTES-010) FTE Subgroup Summary – Transfers

Report includes students who are enrolled in Contract Career Tech or Special Education Cooperative Programs with FTEs transferred in or out



L	M	N	0	Р	Q	
TOTAL	ECON		ENGLISH	ENGLISH	ENGLISH	
ADJSTD	DISADV	GIFTED	LEARNER	LEARNER	LEARNER	
FTE -	FTE 💌	FTE 💌	CAT 1 F	CAT 2 F	CAT 3 F	
1	1	0	0	0	0	
0.965909	0	0	0	0	0	

Other Results Codes Include: FT0241 Contract vocational transfers in

FT0243 Special Education transfers in

R	S	T	U	V	W	Х	Υ	Z	AA	AB
SPECED	SPECED	SPECED	SPECED	SPECED	SPECED	CTE FUND	CTE FUND	CTE FUND	CTE FUND	CTE FUND
CAT 1 F	CAT 2 FT ⁻	CAT 3 FT	CAT 4 F	CAT 5 F	CAT 6 F →	CAT 1 F	CAT 2 FT	CAT 3 F	CAT 4 FT ▼	CAT 5 F →
0	0	0	0	0	0	0	0.453704	0	0.333334	0
0	0.227273	0.738636	0	0	0	0	0	0	0	0

Include "Out" FTEs from this report with those from prior slide

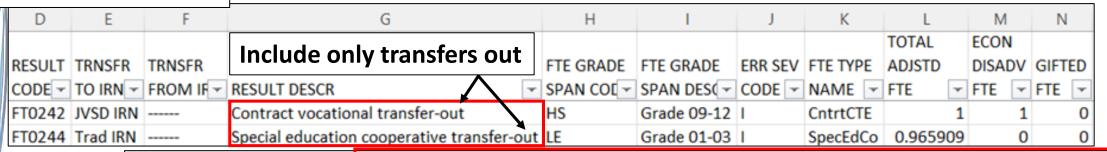
Combining the FTES-009 and FTES-010 FTEs

FTES-009 Report

1. Add together values in SPECED and CTE Columns from the FTES-009 with the same columns on the FTES-010 transfers out only

1	K	L	М	N	0	Р	Q	R	S	T	U	٧	W	Х	Υ	Z
			ENGLISH	ENGLISH	ENGLISH											
V	ECON DISADV		LEARNER	LEARNER	LEARNER	SPECED CAT	SPECED CAT	SPECED	SPECED	SPECED	SPECED CAT	CTE FUND				
	FTE -	GIFTED FT -	CAT 1 FT -	CAT 2 F	CAT 3 F	1 FTE 🔻	2 FTE 🔻	CAT 3 FT -	CAT 4 FT ~	CAT 5 FT ~	6 FTE	CAT 1 F	CAT 2 F	CAT 3 F	CAT 4 F	CAT 5 FTE -
	1446.078772						175.396836						0	0		12.039604

FTES-010 Report



0	Р	Q	R	S	T	U	V	W	X	Υ	Z	AA	AB
ENGLISH	ENGLISH	ENGLISH											
LEARNER	LEARNER	LEARNER	SPECED	SPECED	SPECED	SPECED	SPECED	SPECED	CTE FUND	CTE FUND	CTE FUND	CTE FUND	CTE FUND
CAT 1 F	CAT 2 F	CAT 3 F →	CAT 1 F	CAT 2 FT ▼	CAT 3 FT ▼	CAT 4 F	CAT 5 F	CAT 6 F	CAT 1 F	CAT 2 FT ▼	CAT 3 F	CAT 4 FT	CAT 5 F →
0	0	0	0	0	0	0	0	0	0	0.453704	0	0.333334	0
0	0	0	0	0.227273	0.738636	0	0	0	0	0	0	0	0

2. Match to values on Slide 46

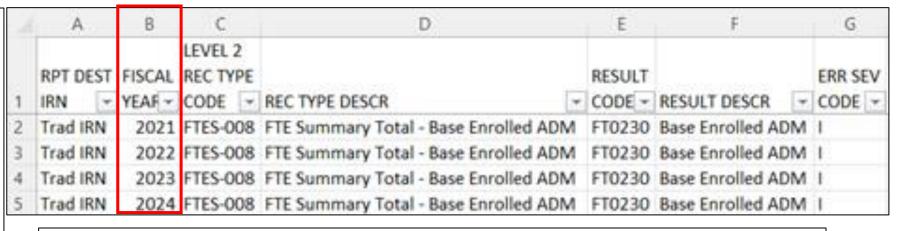


What is Base Cost Enrolled ADM?

- Uses Enrolled ADM
 - Contains FTE data that is divided into specific categories
 - Is the larger of the prior year or trailing 3-year average
 - Can be verified using the Archived (FTES-008) Enrolled ADM FTE Summary – Prior three years data rows
- Archived (FTES-008) Enrolled ADM FTE Summary
 - Combination of three prior years data and the current year
 - First three rows contain prior three years data
 - Last row contains current year data at the time data was pulled for the payment

Archived (FTES-008) Enrolled ADM FTE Summary

Contains 4 fiscal year's data, we will use 2024 to match to the Detailed SFPR and the prior three years for Base Cost Enrolled ADM



Columns I-Q - Specific categories in current funding model

New Enrolled ADM column

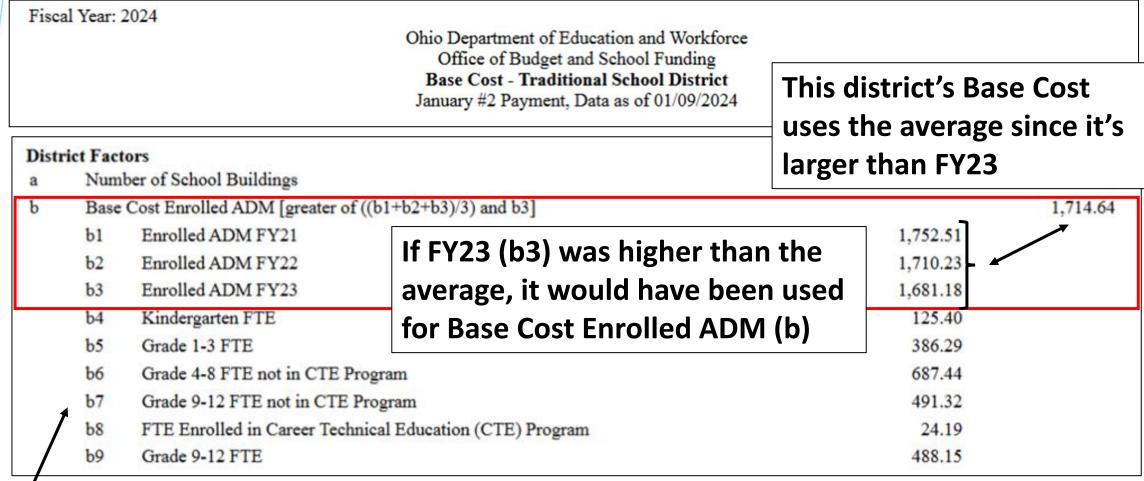
Enrolled ADM for FY24 January #2 on slide 40

Н	- 1	J	K	L	M	N	0	Р	Q
	KG ENRL ADM FTE	KG TUITION ENRL ADM	ENRL ADM	GRADE 4-8 NON-CTE ENRL ADM FTE	GRADE 9-12 NON-CTE ENRL ADM FTE	GRADE 4-12 ENRL ADM CTE FTE		GRADE 9-12 JVSD FTE	GRADE 9-12 ENRL ADM
1752.511667	105.7455				****			126.719511	
1710.229306	137.735873	0	385.439773	679.424296	462.607944	16.358426	0	143.31497	478.96637
1681.182991	132.728361	0	375.356641	657.534198	462.716968	26.832442	0	130.071903	487.475566
1651.145393	122.629732	0	414.233482	632.863038	440.889445	12.826642	0	138.515269	451.66637

The calculation for Total Enrolled ADM FTE in Column H for FY24 is =15+J5*0.5+K5+L5+M5+N5+O5*0.2+P5*0.2 for traditional districts, and =15+J5*0.5+K5+L5+M5+N5 for JVSD, COMM, and STEM



Base Cost Report - Average or FY23?



To calculate values b4-b9, use the Enrolled ADM average or FY23 amount along with the formula from the FTES-008 (slide 52)



Other Adjustments Report

Fiscal Year: 2024

Ohio Department of Education and Workforce Office of Budget and School Funding Other Adjustments - Traditional School District January #2 Payment, Data as of 01/09/2024 To match to the Archived FTE Detail, filter to each combination of CTXX and SPCO with Inclusion Codes FULL and NONE

1. Filter Archived FTE Detail - CTXX/NONE and SPCO/NONE match to Positive FTEs

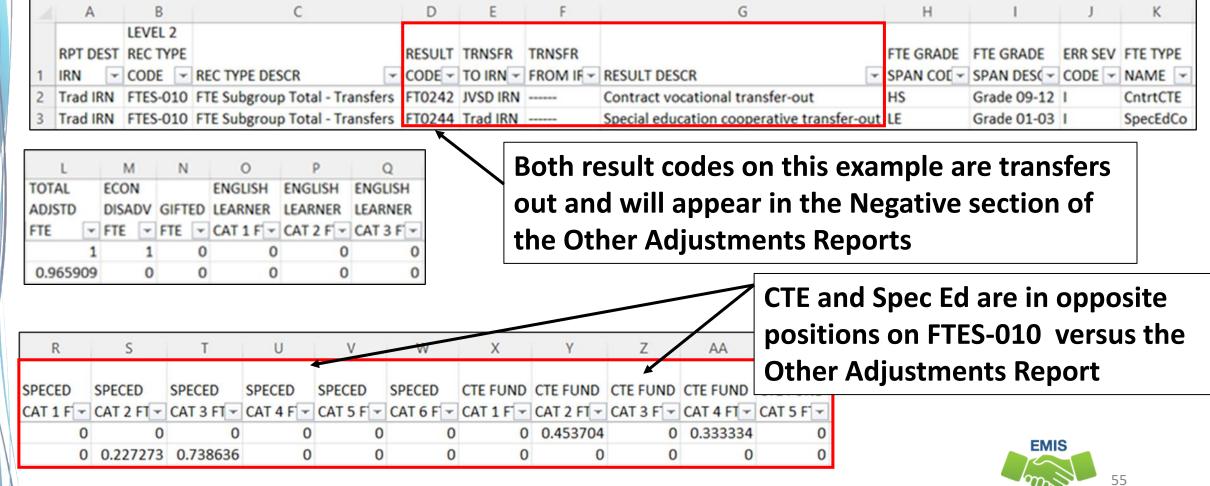
IRN	District	Enrolled FTE	CTE 1	CTE 2	CTE 3	CTE 4	CTE 5	SpEd 1	SpEd 2	SpEd 3	SpEd 4	SpEd 5	SpEd 6	Total
			0.6230	0.5905	0.2154	0.1830	0.1570	0.2435	0.6179	1.4845	1.9812	2.6830	3.9554	N/
N/A N	N/A	0.00	0.00	0.00	0.00	0.00	0.00	0.00	0.00	0.00	0.00	0.00	0.00	N/
Total FTE		0.00	0.00	0.00	0.00	0.00	0.00	0.00	0.00	0.00	0.00	0.00	0.00	N/
Total Adju	stment	\$0.00	\$0.00	\$0.00	\$0.00	\$0.00	\$0.00	\$0.00	\$0.00	\$0.00	\$0.00	\$0.00	\$0.00	\$0.0
Negative	FTE and Fund	ing Amount (U	USAS 47°	7										
Negative IRN	FTE and Fund District	Enrolled FTE	CTE 1	CTE 2	CTE 3	CTE 4	CTE 5	SpEd 1	SpEd 2	SpEd 3	SpEd 4	SpEd 5	SpEd 6	Total
		Enrolled	peosturor:	and the same of th	CTE 3	CTE 4	CTE 5	SpEd 1 0.2435	SpEd 2 0.6179	SpEd 3	SpEd 4	SpEd 5 2.6830	SpEd 6	Total N
		Enrolled	CTE 1	CTE 2 0.5905	0.2154	0.1830		0.2435	0.6179	1.4845	1.9812			
		Enrolled FTE	CTE 1 0.6230	CTE 2 0.5905	0.2154	0.1830	0.1570	0.2435	0.6179	1.4845 -0.74	1.9812 0.00	2.6830	3.9554	N
	District	Enrolled FTE -0.97	CTE 1 0.6230 0.00	CTE 2 0.5905 0.00	0.2154	0.1830 0.00 -0.33	0.1570	0.2435	0.6179	1.4845 -0.74 0.00	0.00 0.00	2.6830 0.00	3.9554 0.00	N N

2. Filter Archived FTE Detail - CTXX/FULL and SPCO/FULL match to Negative FTEs



(FTES-010) FTE Subgroup Summary – Transfers

Data for students who are enrolled in Contract Career Tech or Special Education Cooperative Programs with FTEs transferred in or out on this report matches to the Other Adjustments report on the prior slide



Alliance

Other Adjustments Report and Archived FTE Detail

C Preschool Special Education to CBDD (USAS 47*)

[((\$4,000 * PreK SpEd FTE) + Each of (PreK SpEd Category FTE * Corresponding Weight * s1 * c * 0.5)) *-1]

IRN	District	PreK SpEd FTE	SpEd 1	SpEd 2	SpEd 3	SpEd 4	SpEd 5	SpEd 6	Total
			0.2435	0.6179	1.4845	1.9812	2.6830	3.9554	N/A
N/A	N/A	0.00	0.00	0.00	0.00	0.00	0.00	0.00	N/A
Total Adju	stment	0.00	\$0.00	\$0.00	\$0.00	\$0.00	\$0.00	\$0.00	\$0.00

Filter on Fund Pattern code PBDD on the FTE Detail Report

D Net Open Enrollment Preschool Special Education

(\$4,000 * OE PreK SpEd FTE)

District to district preschool open enrollment

Positive FTE and Funding Amount (USAS 1227)

IRN	District	OE PreK SpEd FTE	Total
		0.70	\$2,748.95
Total		0.70	\$2,748.95

Negative FTE and Funding Amount (USAS 477)

IRN	District	OE PreK SpEd FTE	Total
		-1.00	\$-3,930.14
Total		-1.00	\$-3,930.14

- 1. Archived FTE Detail Report, Filter on Fund Pattern Code PSOP and PSOT
- 2. Filter on Inclusion Code NONE for Open Enrolled In Positive FTEs
- 3. Filter on Inclusion Code FULL for Open Enrolled Out Negative FTEs

Preschool Special Education Report - Trad

Fiscal Year: 2024

Ohio Department of Education Office of Budget and School Funding

Preschool Special Education - Traditional School District

January #2 Payment, Data as of 01/09/2024

Filter Archived FTE Detail
Report to Grade level PS and
Inclusion Code FULL, sum the
Adjusted FTE

Detailed Calculation

Funding Formula: [((\$4,000 * FTE) + (FTE by Category * Applicable Category Weight * Statewide Average Base Cost Per-Pupil * District State Share Percentage * 0.5)) * Proration Factor]

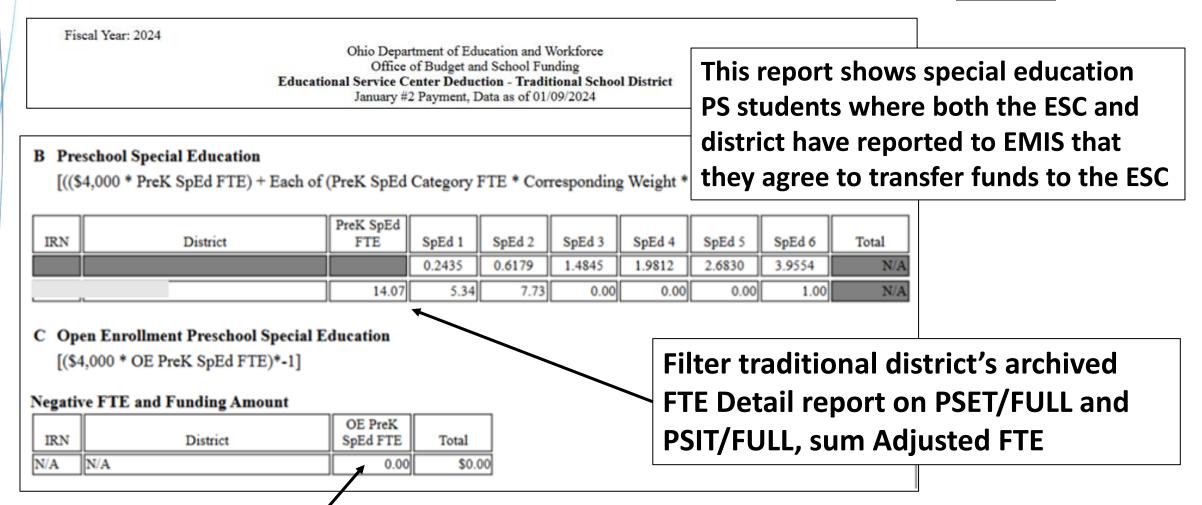
Statewide

IRN Sc	hool District County	Special Ed Category	Base Amount	FTE	Special Ed Weight	Average Base Cost Per- Pupil	District State Share Percentage	Proration Factor	Funding
		1	\$4,000	8.08	0.2435	\$8,241.61	65.811690%	0.98253377	\$36,983.46
0	Our DEMO file and	2	\$4,000	7.79	0.6179	\$8,241.61	65.811690%	0.98253377	\$43,413.85
Our		3	\$4,000	0.00	1.4845	\$8,241.61	65.811690%	0.98253377	\$0.00
exai	mple are short	4	\$4,000	0.00	1.9812	\$8,241.61	65.811690%	0.98253377	\$0.00
	•		\$4,000	0.00	2.6830	\$8,241.61	65.811690%	0.98253377	\$0.00
by 1	0 FTE (15.86)	6	\$4,000	1.00	3.9554	\$8,241.61	65.811690%	0.98253377	\$14,469.71
Total									\$94,867.02

Filter by special education category as needed



Educational Service Center Deduction – <u>Trad</u>



Filter on traditional district's archived FTE Detail report on PSOT/NONE to see which students count here

Preschool Special Education – <u>ESC</u>

Fiscal Year: 2024

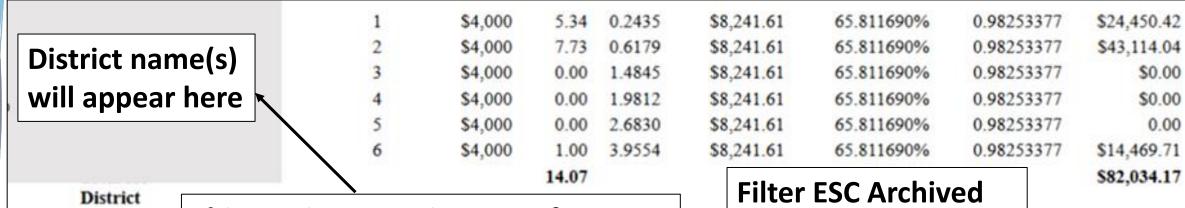
Ohio Department of Education

Office of Budget and School Funding

Preschool Special Education - Educational Service Center

January #2 Payment, Data as of 01/09/2024


This report only shows spece education PS students where both the ESC and district has reported to EMIS that they agree to automatically transfunds to the ESC



This section contains one of many districts for this ESC. Add filters to Archived FTE Detail to drill down to individual students

Filter ESC Archived
FTE Detail Report on
Fund Pattern Codes
PSET and PSIT

Preschool Special Education – ESC, cont'd



Note: This report only shows transfer to an ESC for situations where the Resident school district has agreed with the ESC to transfer each student's state formula amount. If the school district is paying the ESC a different negotiated amount, those totals will not be included in this report.

District names will appear on the report

Quick Check

Archived FTE Reports contain data that align with School Finance Payment Reports (SFPR). It's important for EMIS staff to understand how EMIS data is being used in the funding process.

- Are you reviewing the Level 2 versions of the FTE Reports prior to data being pulled for payments?
- Are you reviewing the Archived FTE Reports to verify that all students are included as expected?
- Are the reports being compared to payments to verify students are being funded correctly?

Resources

- Current EMIS Manual
 - DEW Home > Topics > Data > EMIS > Documentation > EMIS Manual
- Level 2 Report Explanations
 - DEW Home > Topics > Data > EMIS > Documentation > EMIS
 Validation and Report Explanations
 - FTE Report Explanations (multiple)
- School Payment Reports
 - Home > Finance & Funding > School Payment Reports
- Your ITC
- Your Area Coordinator

Questions?

If you would like a certificate of attendance for this training, you must complete the below feedback form within 5 business days of this training

https://tinyurl.com/EA-District-Feedback